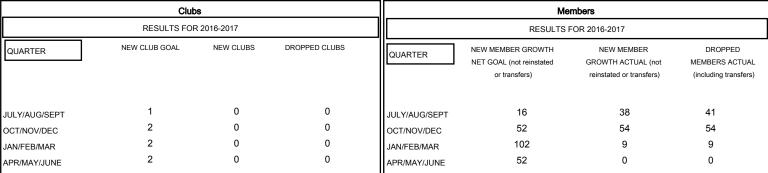


MONTHLY MEMBERSHIP PROGRESS REPORT

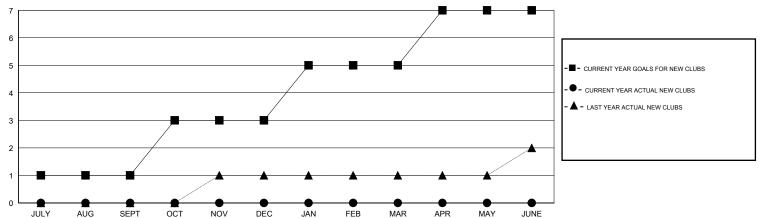
District 20 R2

Results as of: 1/31/2017

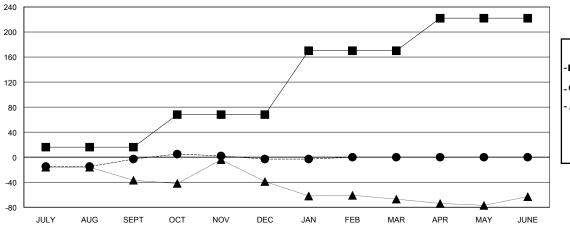




GOALS AND ACTUAL NEW CLUBS CUMULATIVE



GOALS AND ACTUAL MEMBERS CUMULATIVE



-■-	NEW MEMBER GROWTH NET GOAL

NEW MEMBER GROWTH ACTUAL - LAST YEAR MEMBERSHIP ACTUAL

DROPPED CLUBS: 0		
DROPPED MEMBERS		
DECEASED	7	
CLUB CANCELLED	0	
OTHER	97	
TOTAL	104	

21 CLUBS OF 48 ADDED 1 OR MORE	
NEW MEMBERS	

FEMALE

TOTAL FAMILY UNIT MEMBERS

DUES

MALE

GENDER DISTRIBUTION

Page 1 of 1

599 (55.26%)

485 (44.74%)

174

92

CLICK HERE FOR CUMULATIVE

MEMBERSHIP DATA